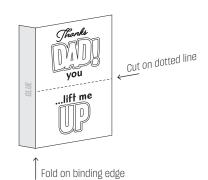
Father's Day Card

ETT Strand: Others Matter

Instructions:

- 1. Each person should have a set of front, middle and end pages.
- 2. Colour in the pages and then cut them out.
- 3. Fold along the binding edge of the front and middle pages.
- 4. Cut along the dotted lined on the front and middle pages.
- 5. Secure the pages together, either with glue or by stapling.







Front Page







Middle Page



Back Page

